

M-1550-10-B



DEVICE

1550 nm, 10 GHz Compact Intensity Modulator, SM Output

OVERVIEW

The Optilab IM-1550-10-B is a 10 GHz Intensity Modulator, incorporating a zero-chirp design for ultra long haul transmission. Covering full C-band and L-band, it can be used for any ITU grid DWDM channel, with exceptional E/O bandwidth and a highly linear transfer function. Applications include digital transmission up to 12 Gb/s, analog RFoF transmission to 10 GHz, optical pulse generation, and microwave optical link. The Optilab IM-1550-10-B operates with standard drive voltage, making it compatible with a wide variety of modulator drivers, and a diplexed bias port allows the modulator to operate at specific points of the transfer function. Supplied in a hermetic package, qualified to TelcordiaTM GR-468-CORE, this product assures high reliability and performance at all times. Contact Optilab for more information.

FEATURES

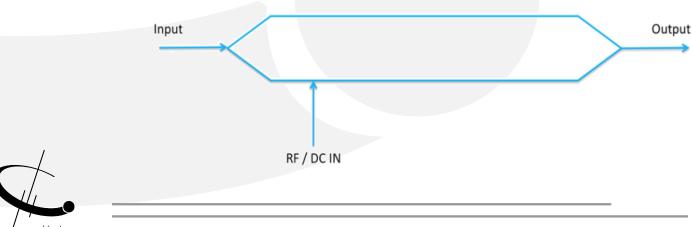
- SM Output Port
- Standard Drive Voltage
- 1530 nm to 1610 nm Operating Wavelength
- Low Insertion Loss
- Useful Bandwidth up to 10 GHz
- High Extinction Ratio
- Zero Chirp Design

APPLICATIONS

- OC192 C-Band & L-Band
- TDM & WDM up to 12 Gb/s
- Analog Transmission up to 10 GHz
- Satellite Link

- Antenna Remote
- RF over Fiber
- Pulse Generation

FUNCTION DIAGRAM





_ IM-1550-10-B

SPECIFICATIONS


Input Optical Power 100 mW max. 1525 to 1620 nm Operating Wavelength < 0.2 (zero chirp design) Chirp Value 4 dB typ., 5 dB max. Insertion Loss **Extinction Ratio** ≥ 27 dB type. @ DC Optical Return Loss ≤ -35 dB max. PRBS Electrical Drive Voltage 5.0 Vpp typ. **1** GHz S21 3 dB Bandwidth 7 GHz min., 8.5 GHz typ. S11 Return Loss ≤ -14 dB typ. Up to 9 GHz $V\pi$ ≤ 5 V **1** GHz Max RF Input Power 10 V Impedance 43Ω typ.

GENERAL

MECHANICAL

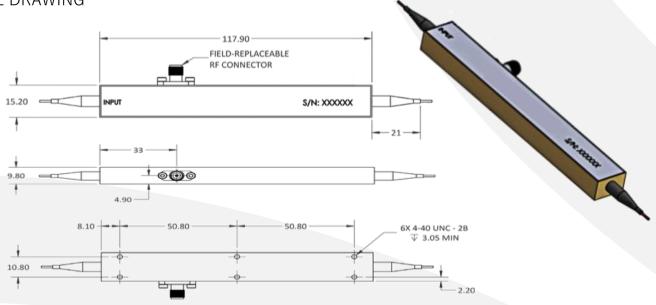
Operating Temperature (Standard)	0°C to +70°C
Storage Temperature	-40°C to +85°C
Operating Humidity	0% to 90% Relative Humidity
Input Fiber Type	PM PANDA
Output Fiber Type	SMF-28
Input Connector	PM FC/APC, PM FC/UPC Optional
Output Connector	SMF FC/APC, FC/UPC Optional
Material	LiNb03
Crystal Orientation	X cut, y-propagating
Waveguide Process	Ti-indiffused
RF Port Connectors	AMZ
Optical Cabling	900 µm tubing
Dimensions	117.9mm x 15.2mm x 9.8mm





(M-1550-10-B

MECHANICAL DRAWING







Available Accessories

BCB-4



The Optilab BCB-4 is a compact bias control board designed to maintain the linear operating point of optical intensity modulators.

Application Diagram

