



DEVICE

20 GHz RF over Fiber Lightwave Link

OVERVIEW

The Optilab RFLL-20-L RF over Fiber Lightwave Link is composed of a LTC-20-M lightwave transmitter module and a PD-30-M receiver to form a high-performance RFoF link for up to 20 GHz applications.

FEATURES

- RFoF Link up to 20 GHz Bandwidth
- High Linearity Receiver
- USB Monitor and Control Interface

- High Dynamic Range
- Low RIN DFB laser source

USE IN

- Satcom microwave antenna signal distribution
- Broadband delay-line and signal processing
- Phased and interferometric array antenna
- RF/IF Signal Distribution
- RF to 20 GHz Transmission over Fiber

LINK PERFORMANCE SUMMARY

Analog Bandwidth	25 GHz
Link Gain vs Bandwidth	-34 dB @ 17 GHz typ., -37 dB @ 22 GHz typ.
Input 1 dB Comp.	12.4 dBm @ 1 GHz
Gain Flatness	± 1.5 dB
Noise Figure	36 dB @ 10 GHz, 37 dB @ 20 GHz
Group Delay	± 26 ps
Group Delay	2070





CONFIGURATION DIAGRAM

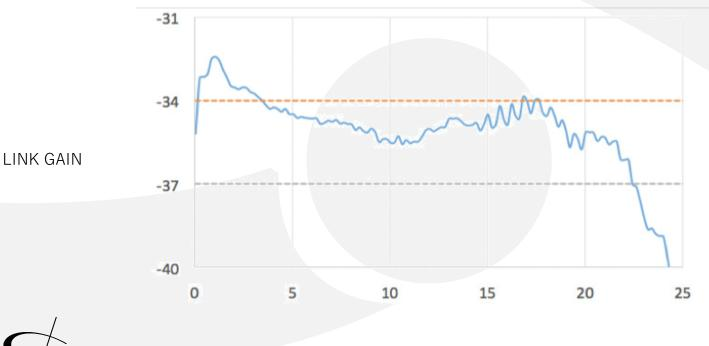


LTC-20-M, 20 GHZ LIGHTWAVE TRANSMITTER MODULE FOR RFOF

The high performance Lightwave Transmitter Module designed for analog photonics applications from DC to 20 GHz.

PD-30-M, 30 GHZ LINEAR INGAS PHOTODETECTOR, MODULE

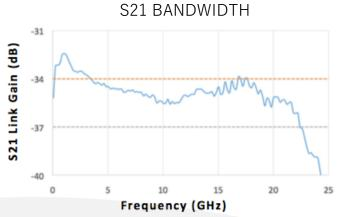
The bandwidth PIN receiver module designed for RF over Fiber, antenna remoting, and broadband RF transmission applications.

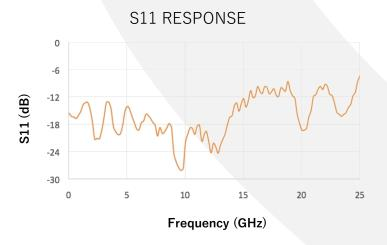


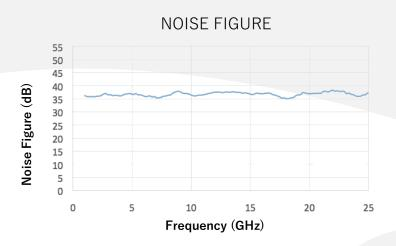
optilob .

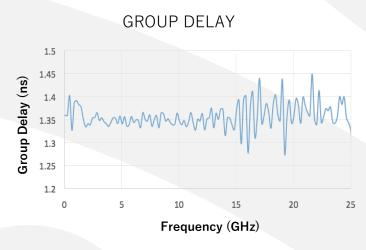


RFLL-20-L

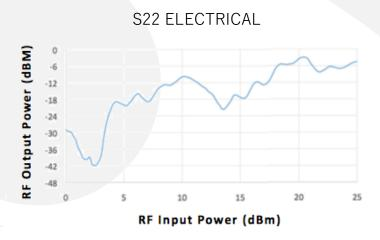














GENERAL SPECIFICATIONS

LTC-20-M	Power Supply Requirements	AC Power Cord
	Dimensions	241 mm x 152 mm x 41 mm
	Accessories Included	USB Adaptor & Cable
PD-30-M	Power Supply Requirements	± 5 V DC, 500 mA max.
	Dimensions	82 mm x 60 mm x 26.5 mm
	Accessories Included	USB Adaptor & Cable
ΝΓ	S11 Reflection	From DC to 15 GHz < -12 dB, From 15 GHz to 25 GHz < -7 dB
	S22 Reflection	From DC to 17 GHz < -10 dB, From 17 GHz to 25 GHz < -3 dB

CONTROL SOFTWARE (OPTIONAL)

A LabView TM based control software is used to set the RF over Fiber system parameters and monitors system performance.

